

Quick Start Guide

Widgets

Learn How To:

- 1. Use Widgets
- 2. How to Customize Widgets

Widgets Explanation

Widgets are graphical representations of your data that give you a higher level account overview. Below is a list of explanations for each widget:



Displays your welcome message and other important notices

Alerts

- Sample Actions: Unviewed Critical & Abnormal reports
- Equipment Actions: Units overdue for sampling & units coming due for sampling

Recent Samples by Severity

Displays a graphical view of recent samples by severity

Samples Status

• Ensures you always know the status of your samples, whether in transit, in progress or complete.

Widgets Explanation – Continued

Track Samples

• Type in your tracking number to see if recently sent samples were received or completed.

Sample Turnaround

• Displays the average amount of time for samples in transit to arrive at our facilities and the average time our lab took to complete the samples.

Critical Condition

 Displays a list of current units and components that have critical conditions

News

Displays recent updates made in the LOAMS system.

Setting Up Widgets




English

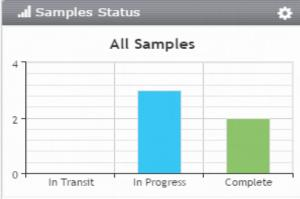
Frank Gilbov -

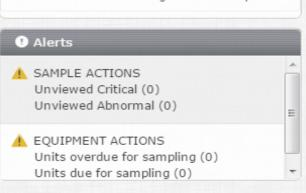
Last login on 12/09/2014

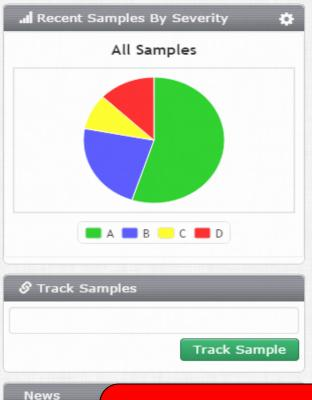
SAMPLES HOME **EQUIPMENT** LABELS REPORTS SETTINGS

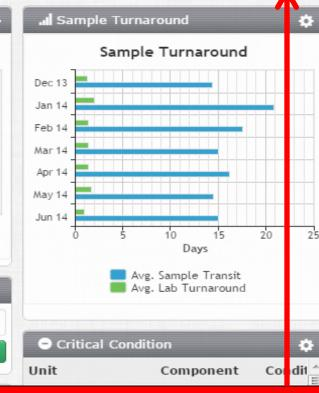










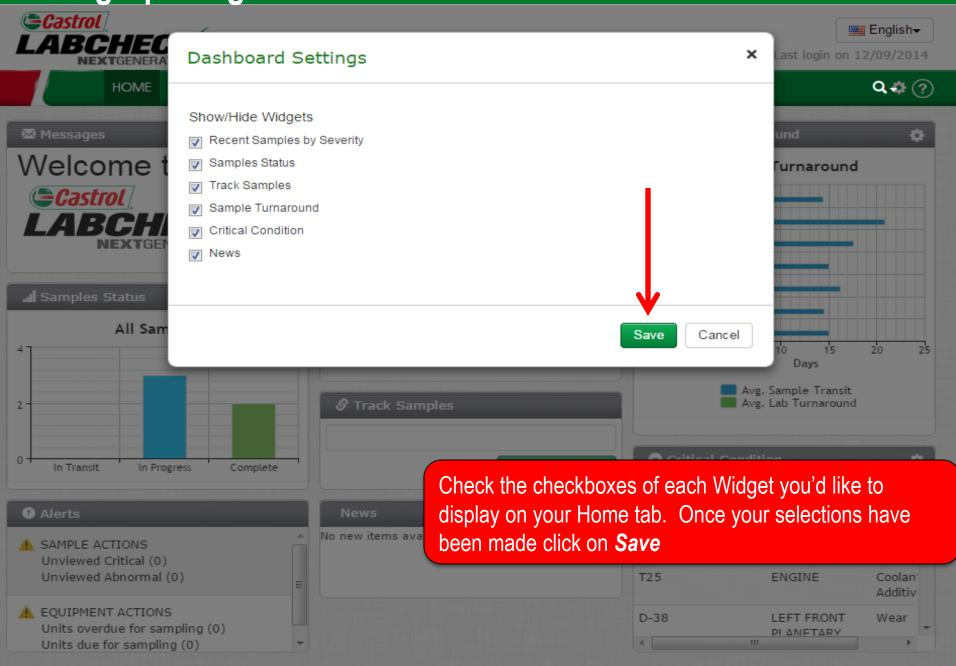


No new items av

On the home tab you'll see your messages widget and alerts widget. To display all of your widgets click on the **Gear Icon** in the upper right hand corner

D-38	LEFT FRONT	Wear
	ΡΙ ΔΝΕΤΔΚΥ	▼
4	III	F-

Setting Up Widgets



Customizing Widgets



English

▼

Frank Gilboy 🕶

Last login on 12/04/2014

HOME


SAMPLES

EQUIPMENT

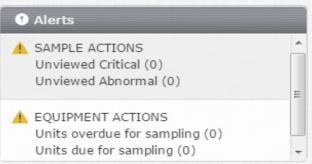
LABELS REPORTS

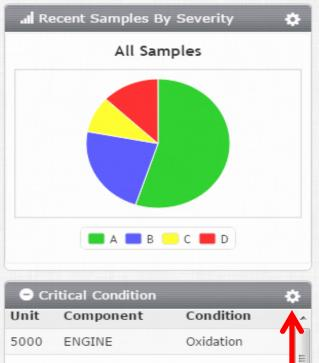
SETTINGS

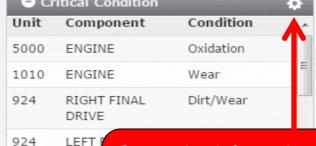


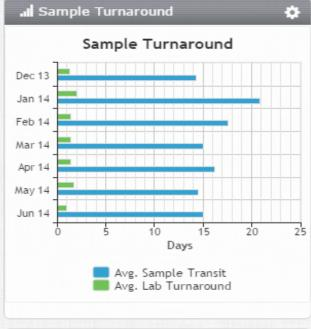












Track Samples

Track Sample

Customize information displayed in Widgets by clicking on the *Gear Icon* found in the right corner of most widgets

widgets

DRIVE

SWIN

924





Frank Gilboy -


Last login on 12/04/2014

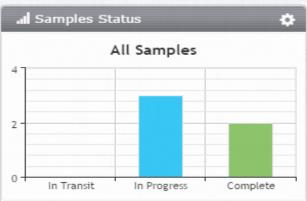
HOME SAMPLES EQUIPMENT LABELS REPORTS SETTINGS

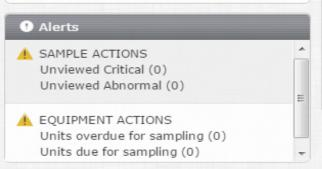


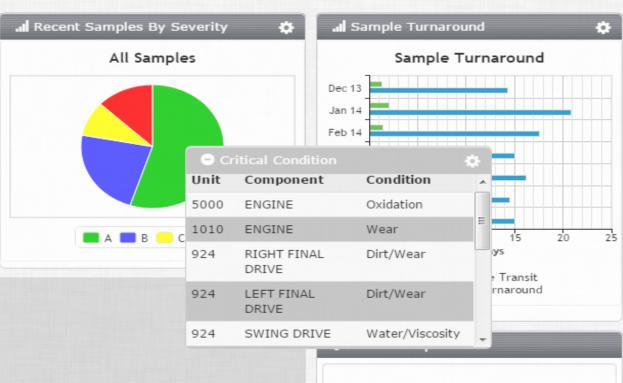
English

Track Sample









Widgets can be rearranged by dragging and dropping them on screen in the order that fits your needs



LABCHECK SUPPORT DESK:

Phone: **1.866.522.2432**

Email: LabcheckSupport@AnalystsInc.com

www. LabcheckResources.com